

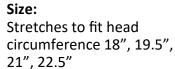
page 1

Skill Level:

INTERMEDIATE

220 Superwash[®] Spiral Twist Hat

Designed by Shannon Dunbabin




Finished Measurements:

Circumference unstretched: 14", 15.5", 17", 18.5" Height: 8", 8.5", 10.5", 11"

Materials:

- Cascade Yarns[®]
 220 Superwash[®];
 100% Superwash Wool;
 100 g (3.5 oz)/
 220 yds (200 m)
- 1 skein color #353 (Pigeon Heather)
- US 6 (4.0 mm) 16-20" circular knitting needles
- US 6 (4.0 mm) double pointed knitting needles (DPNs)
- Stitch marker
- Yarn needle







220 Superwash® Spiral Twist Hat | by Shannon Dunbabin



Gauge:

24 sts x 32 rows = 4" (10 cm) over hat body pattern

Abbreviations:

К	= Knit
Р	= Purl
P2Tog	= Purl 2 sts together
St(s)	= Stitch(es)
Tbl	= Through back loop

LT (Left Twist): Ktbl of 2nd st on left needle (leave st on needle), bring right needle with new st to front of work, K 1st st on left needle, drop both stitches off left needle.

Begin Pattern:

CO 81, 90, 99, 108. Join in the round, being careful not to twist stitches, place marker at start of round.

K1tbl, P2 for 1.5", 2", 2.5", 3"

Hat body:

Round 1: *LT, K5, P2, repeat from * to end of round. Round 2: *K7, P2, repeat from * to end of round. Round 3: *K, LT, K4, P2, repeat from * to end of round. Round 4: *K7, P2, repeat from * to end of round. Round 5: *K2, LT, K3, P2, repeat from * to end of round. Round 6: *K7, P2, repeat from * to end of round. Round 7: *K3, LT, K2, P2, repeat from * to end of round. Round 8: *K7, P2, repeat from * to end of round. Round 9: *K4, LT, K, P2, repeat from * to end of round. Round 9: *K4, LT, K, P2, repeat from * to end of round. Round 10: *K7, P2, repeat from * to end of round. Round 11: *K5, LT, P2, repeat from * to end of round.

For 2 smaller sizes - do 3 repeats total of Rounds 1-12 For 2 larger sizes - do 4 repeats total of Rounds 1-12



PAGE 3

W840

220 Superwash® Spiral Twist Hat | by Shannon Dunbabin

Start Decreases

Round 1: *LT, K5, (P2Tog), repeat from * to end of round.
Round 2: *K7, P, repeat from * to end of round.
Round 3: *K, LT, K3, (P2Tog), repeat from * to end of round.
Round 4: *K6, P, repeat from * to end of round.
Round 5: *K2, LT, K, (P2Tog), repeat from * to end of round.
Round 6: *K5, P, repeat from * to end of round.
Round 7: *K4, (P2Tog), repeat from * to end of round.
Round 8: *K4, P, repeat from * to end of round.
Round 9: *K3, (P2Tog), repeat from * to end of round.
Round 10: *K3, P, repeat from * to end of round.
Round 11: *K2, (P2Tog), repeat from * to end of round.
Round 11: *K2, (P2Tog), repeat from * to end of round.
Round 12: *K2, P, repeat from * to end of round.
Round 13: *K, (P2Tog), repeat from * to end of round.

Round 15: *(P2Tog), repeat from * to end of round.

Break yarn, weave end through remaining stitches, draw tight to close. Weave ends.

Thank you for downloading our free pattern. For more ideas and inspiration, visit us online at http://www.cascadeyarns.com

Find Cascade Yarns on social:





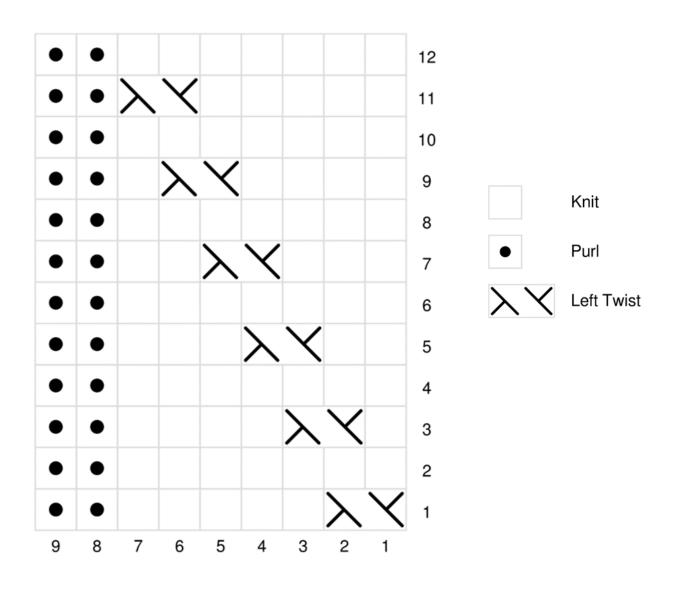






Spiral Twist Hat Chart

220 Superwash® Spiral Twist Hat | by Shannon Dunbabin







W840

220 Superwash® Spiral Twist Hat | by Shannon Dunbabin

Spiral Twist Hat Decrease Chart

